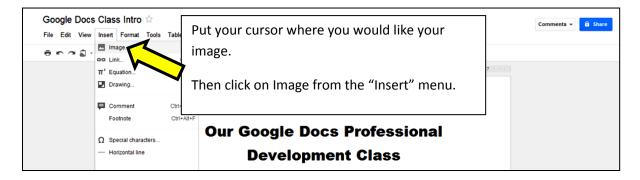
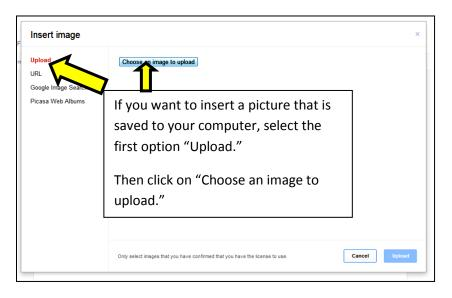
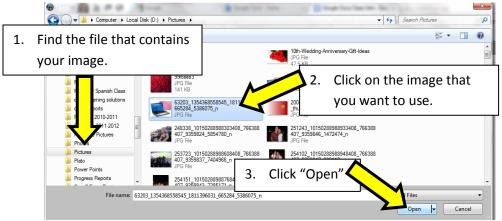
How to Insert an Image









GOOGLE DOCS BASICS: INSERTING OBJECTS INTO YOUR DOCUMENT

Upload Google flower	×	Insert image
Order Type your search the box above to find web results using Gt Timage Search. Picasa Web If you don't have an image that you want to use, you can search for a Google Image. 1. Click on Google Image Search. 2. Type a keyword in the search box. 3. Click on the magnifying glass.	ind web results using that you an image that you can search for a gle Image Search ord in the search box magnifying glass	URL Google Image Search Picasa Web If y wa Go 1. 2. 3.







How to Insert a Horizontal Line

+You Mail Calendar C	Documents Sites Groups More -		dai	gl@brightonk12.com - 🛱
Google Docs	Class Intro ☆	p All changes Place	e your cursor where you want	nents 👻 🔒 Share
	co Link Ctrl+K π ^t Equation		horizontal line.	
	Drawing	Solo	t horizontal line from the Insert	8
	Comment Ctrl+Alt+M Footnote Ctrl+Alt+F	men		
	 Special characters Horizontal line 	gle Docs Professio	onal Development Class	
	Page number Page count	gnment: Spanish 3, Spanisł	n 1, Online Learning Lab	

